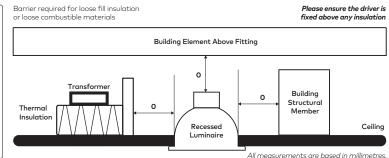
Minimum clearance for luminaire

① Risk of Fire - Required clearance from structure members and building elements. Details below:





Cleaning

accordance with

AS/NZS 60598.2.2:2016

Warning: Before cleaning, disconnect from mains supply and allow luminaire to cool.





Disposal

Ensure correct disposal of this product (waste electrical and electronic equipment)



Corrosion Protection

It is important to note that care must be taken during installation or maintenance to ensure that the surface of the luminaire is not damaged. Any damage, which is exposed to moisture will result in corrosion occurring.

Please also note that any chemical applications on the luminaire or chemical contact via installation will cause corrosion of the surface of the luminaire and will void the warranty.

Ambient Conditions

Recommended to install in an ambient temperature <35°C.



Switch





Base Small Medium Large Power Codes SWIT0080 SWIT0110 **SWIT0140** 7 | 14 | 21 Watts



Class III Luminaire only

IP Rating 20

Material Aluminium

Install Person/s









CAUTION - This product must be installed by a qualified installer

Please read instruction manual carefully before installing luminaire



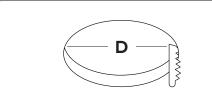
Surge Protection

For comprehensive protection of a luminaire against electrical surges, surge protection shall be installed on the mains supply where required to protect luminaires and drivers from transient voltage damage.

For warranty information visit unios.com/warranty

Please read these installation instructions carefully before installing this luminaire. This product must be installed and maintained by a suitably qualified person/s in compliance with the latest applicable regulations and relevant legislation.

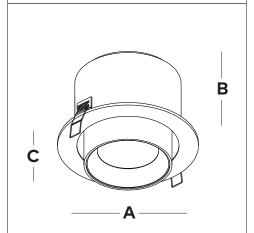
Unios does not warrant any claim based on defects or damage caused by misuse, improper installation, improper operation and/or modifications carried out by the purchaser or third parties. This luminaire will not be used as a 'Working light' during construction. This will result in the warranty of the luminaire to be void. For warranty duration, please refer to the data sheet.



Sizing Variations

Product Code	Α	В	С	D
SWIT0080	80	60	20	70
SWIT0110	110	65	25	92
SWIT0140	140	75	30	125

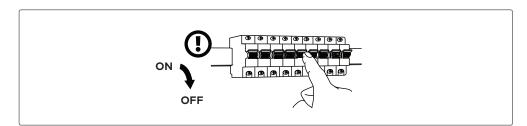
All measurements are in millimetres.

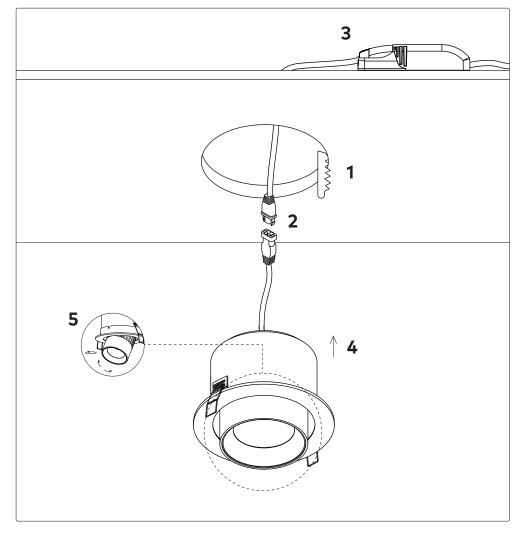




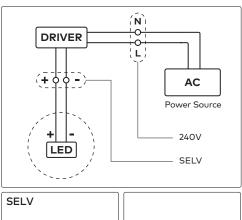


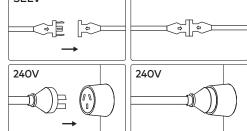






Wiring





Luminaire Compatibility

Product Code	Output Power	Driving Current	Forward Voltage
SWIT0080	7W	200mA	35-37V
SWIT0110	14W	400mA	35-37V
SWIT0140	21W	600mA	35-37V

Dimming

This luminaire can be dimmed. Unios® recommends a phase-cut dimmer or DALI solution optimised for LED technology.

For full list of compatible drivers, see unios.com